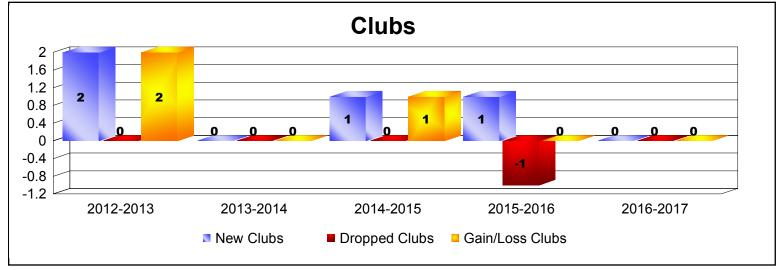
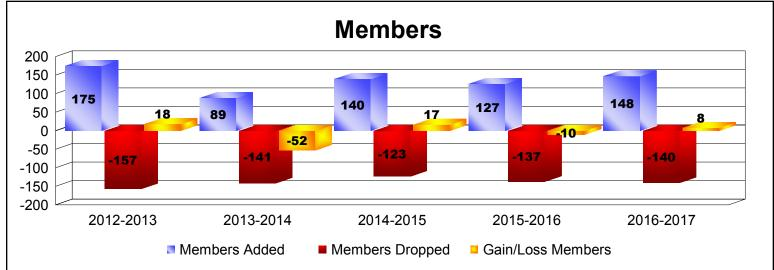
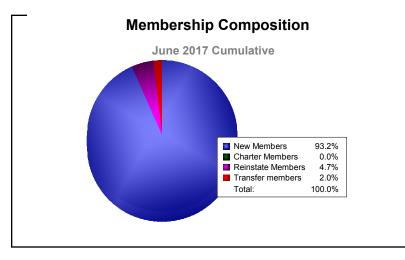
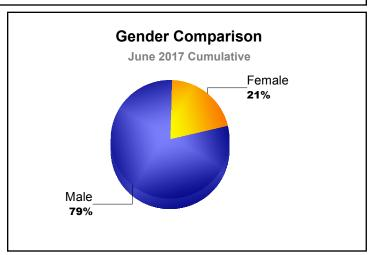
District 108TA1 As of June 2017 Cumulative

Year	New Clubs	Dropped Clubs	Gain/ Loss Clubs	New Members	Charter Members	Reinstate Members	Transfer Members	Total Member Added	Total Members Dropped	Gain/ Loss Members
2012-2013	2	0	2	110	53	6	6	175	-157	18
2013-2014	0	0	0	77	0	8	4	89	-141	-52
2014-2015	1	0	1	111	20	8	1	140	-123	17
2015-2016	1	-1	0	94	23	5	5	127	-137	-10
2016-2017	0	0	0	138	0	7	3	148	-140	8
Average	1	0	1	106	19	7	4	136	-140	-4









MBR0065 Page 1 of 1 7/21/2017 12:49:35PM